

A Retailer's Guide to Energy Labelling

## Contents

The Label	06
Responsibilities	
Products	08
Products	12
Understanding	1 /
- deinoc	
1.1	
1	
Range hoods Dishwashers	19
Dishwashers	20
DishwashersFridges and freezers	21
Televisions & Monton Stoves	23
-l.,c+c	
<b>Display</b>	

# **EU** energy

## labelling

Energy labelling was introduced by the EU in the 1990s. It helps consumers make a choice based on the relative energy efficiency, energy consumption, and performance of a product in typical operating conditions. By choosing energy efficient products, consumers are also helping to reduce harmful greenhouse gas emissions.

### The EU energy label

In the beginning, EU energy labelling was applicable to a limited number of domestic appliances. It has greatly expanded and now covers a wide range of products (see full list on pages 9 and 10 of this guide).

Labelling has led to a significant improvement in the energy efficiency of products covered by the regulations.

The energy label and product information sheet:

- support the sale of energy efficient products
- strengthen consumer confidence in the salesperson and store
- ▶ help the consumer to make an informed purchasing decision
- provide information on the energy consumption of the product and how it helps lower bills
- are a legal requirement, verified by the Market **Surveillance Authority** (MSA).

Did you know?



## **Benefits**

## of energy labelling

#### **Energy labels help consumers make** informed decisions:



Be Label Aware

■ Labels give objective and comparable information on energy consumption, environmental and performance factors.



■ They help your customers choose products that consume less energy and resources, such as water, resulting in reduced costs during use.



Did you know?



90

Be Label Aware

## The role

## of SEAI

SEAI is Ireland's national energy authority investing in, and delivering, appropriate, effective and sustainable solutions to help Ireland's transition to a clean energy future. We work with Government, homeowners, businesses and communities to achieve this, through expertise, funding, educational programmes, policy advice, research and the development of new technologies. The Sustainable Energy Authority of Ireland (SEAI) has responsibility for ensuring that all applicable products available on the Irish market comply with the EU Energy Labelling Regulation and the EU Ecodesign Directive.

**Authorised Officers from SEAI** carry out regular checks across Ireland to ensure that the labels are displayed correctly.



## **Responsibilities of**

## manufacturers and retailers

#### The legislation

The EU Energy Labelling Regulation (EU 2017/1369) sets out the responsibilities of manufacturers and retailers. It is supported by further regulations for each product which specify the information to be displayed on the energy label. It replaces Directive 2010/30/EU.

#### Manufacturers must supply the retailer with:

- Accurate, printed labels with each individual product unit.
- On request, a printed label within five working days.
- On request, a printed product information sheet.

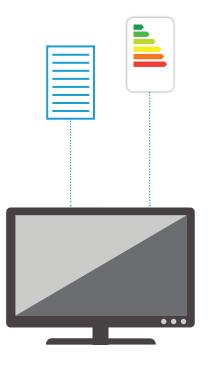
A product information sheet, provided by the manufacturer, contains technical and other information regarding a product, including details regarding energy performance. The manufacturer is required to enter this information into the European Product Database for Energy Labelling (EPREL) and to provide the product information sheet on their website.

#### **Retailers must:**

- Ensure that each product they sell has a clearly visible energy label e.g. placed on front or on top of each product on display.
- On request, at the point of sale, give customers a hard copy of, or show them, the product information sheet.
- Request a replacement label or product information sheet from the supplier if missing or mislaid.

Be Label Aware

■ Cooperate with the MSA and remedy any non-compliances identified.



## Important changes introduced by the EU energy labelling regulation:

The EU is phasing in changes to the energy label to make it simpler for consumers to understand. Consequently, certain products have been rescaled from ranges going up to A+++ back to the original A to G energy efficiency ranges. Dishwashers, refrigerating

appliances, washing machines, washer dryers and televisions were rescaled on the 1st March 2021. Lightbulbs (and other lighting products) were rescaled from 1st September 2021 and tumble dryers are scheduled to be rescaled in 2024.

## **What products**

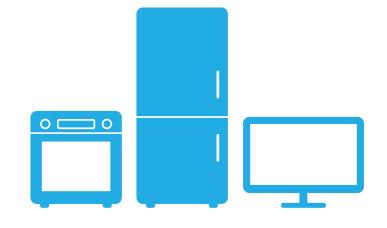
must display the

**EU energy label?** 

## **Products requiring** an energy label

of products purchased and/or used by domestic consumers. This guide deals with products that are typically sold directly to the consumer by the retailer.

The energy label applies to a range It does not cover products usually purchased on a consumer's behalf by a third party e.g. by a plumber as part of a heating system installation.



## The following products

are required by law to

display the EU energy label:

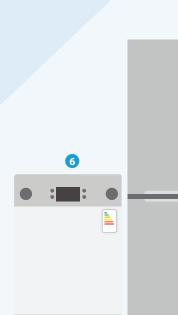


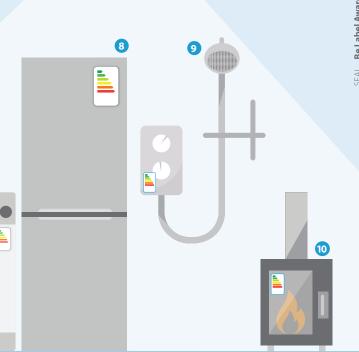
60











- Range hoods i.e. extractors
- 2 Domestic ovens
- Washing machines and washer dryers
- 4 Televisions and monitors
- 5 Tumble dryers

- 6 Household dishwashers
- 7 Lighting products
- 8 Refrigerators and freezers and their combinations (including wine coolers)
- 9 Electric showers
- 10 Stoves

Products subject to the EU energy labelling regulations but not covered by this guide:

- Solid fuel boilers
- Professional refrigeration storage cabinets
- Refrigerating appliances with a direct sales function
- Residential ventilation units

- Air conditioners and comfort fans
- Other space heaters and combination heaters
- Other water heaters, water heaters with solar packages and hot water storage tanks

## **How to compare**


## different labels

The labels below compare information for two different fridge freezers. Electricity is measured by kilowatt hour (kWh).

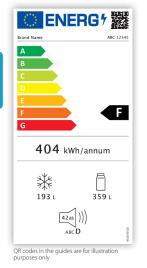
A kilowatt hour is a way to measure the amount of electricity used in an hour.

#### Product 1 is a D rated fridge freezer with annual energy consumption of 265 kWh

Be Label Aware



**Product 2 is an F rated** fridge freezer with annual energy consumption of 404 kWh



## **Energy labels**

## explained

There are a range of energy labels, and each one has product-specific information.


The following pages explain the features of the energy labels for the product categories covered by this guide.

#### There are two types:

- 1 'Old' style labels with a blue border that have an energy efficiency class range extending to A+ and above
- 2 Rescaled labels with an A to G energy efficiency class and with no border



1 Electric shower energy label



Refrigeration energy label

#### All energy labels carry the following information:

- Brand name
- Supplier's model number
- Energy efficiency class.

All labels include energy consumption information. It indicates how many kilowatt hours (units of electricity) will be used per year, per hour or per cycle under specified operating conditions. To estimate costs, simply multiply the kWh number by the cost of a unit of electricity (currently around 40c).

Supplier's model

Energy efficiency class

Annual energy consumption in kWh per year. To calculate the kWh

running cost, take the total kWh value and multiply by the cost of a unit

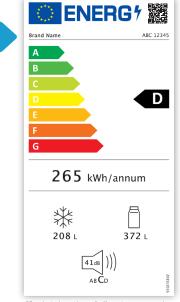
of electricity

identifier

**Brand name** or trade mark

73

Be Label Aware



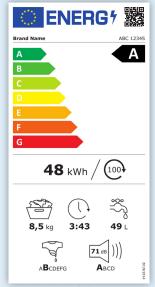
QR codes in the guides are for illustration purposes only

## Understanding the labelling on

#### **Washing machines**



The label should be displayed on the front or on top of the unit in a visible manner.



QR codes in the guides are for illustration purposes only



**Rated capacity** for the eco programme.



**Duration of eco** programme at rated capacity.



**Weighted water** consumption per cycle in litres.



Spin drying efficiency class.



Airborne acoustic noise emissions class spinning phase of eco programme, value in dB (A).

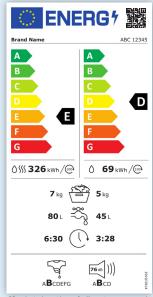
#### Understanding the labelling on

#### **Washer dryers**



The label should be displayed on the front or on top of the unit in a visible manner.

Be Label Aware



QR codes in the guides are for illustration purposes only



**Rated capacity** for the eco programme.



**Duration of eco** programme at rated capacity.



**Weighted water** consumption per cycle in litres.



Spin drying efficiency class.



Airborne acoustic noise emissions class spinning phase of eco programme, value in dB (A).

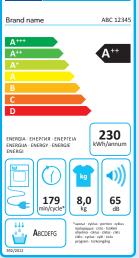
#### Understanding the labelling on

## **Tumble dryers**



Please note: The energy label for tumble dryers is scheduled to be rescaled in 2024.









**Most tumble dryers** are electric but some are gas. These are the respective symbols.



Cycle time of the standard cotton programme at full load.



Maximum capacity in kg, for the full cotton programme at full load.



Maximum noise during the drying cycle (dB).



Condensation efficiency class.

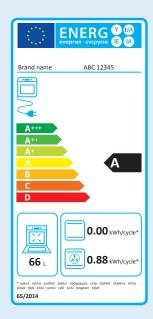


#### **Domestic ovens**



The energy label should be displayed for each cavity on top or front, or 'in the immediacy' of the oven unit. There may be some older models still on the market which will have an older version of the label.

Note: a cavity is an "enclosed compartment in which the temperature can be controlled for preparation of food". A grill is not a cavity as it is not enclosed – however, a top oven/grill combination, for example, is considered a cavity as it is enclosed when in oven mode.





**Usable volume of** the cavity in litres.



**Energy consumption per cycle** in kWh for conventional heating function and (if available) the fan, based on a standard load.



Indicates gas oven.


#### Understanding the labelling on

## Range hoods



The energy label should be displayed on top or front, or in the immediacy of the range hood unit.

**Note:** EU energy labelling of range hoods became effective from January 2015. Hoods supplied by manufacturers pre-2015 DO NOT require energy labels. Retailers can sell such products 'unlabelled'. However, products supplied to retailers post 2015, regardless of date of manufacture, do require an energy label. If uncertain, always check the date the product was supplied to you by the manufacturer.



AB**C**DEFG

**Grease filtering** 

efficiency class.



Fan efficiency class.



**Lighting efficiency** class.



Noise value (dB).

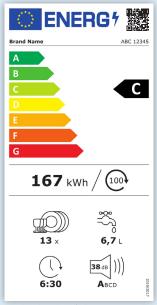


#### Dishwashers

6



The label should be displayed on the front or on top of the unit in a clearly visible position.



QR codes in the guides are for illustration purposes only



Rated capacity in standard place settings.



'Eco-mode' water consumption per cycle.



Duration of the eco programme in h:min.

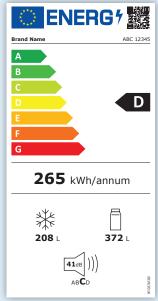


Maximum noise during the cycle (dB).

# Understanding the labelling on

## Fridges & freezers

The label should be displayed on the front or on top of the unit in a clearly visible position.



QR codes in the guides are for illustration purposes only



The sum of the volumes (in litres) of the frozen compartment(s).



The sum of the volumes (in litres) of the chill compartment(s) and the unfrozen compartment(s).




Airborne acoustic noise emissions (in db(A)) and airborne acoustic noise class.

#### **Televisions & Monitors**



Electronic displays can include televisions, computer monitors and other digital signage displays. The label should be displayed in a clearly visible position on front the product will satisfy the requirements. of the product. Affixing energy labels to electronic displays can result in peeling off or residue marks.

Affixing the label to an acrylic point of sale display and hung on the front of or displayed directly adjacent to



QR codes in the guides are for illustration purposes only



**Energy class and on-mode energy** consumption in kWh per 1000 h, when playing HDR (High Dynamic Range) content.



Visible screen diagonal in centimeters and inches and horizontal and vertical resolution in pixels.

#### Understanding the labelling on

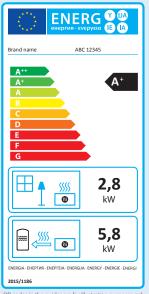
#### Stoves



Display on the front of the unit in a visible manner.

**Note:** EU energy labelling of local space heaters became effective from January 2018. Products supplied to you by manufacturers pre-2018 DO NOT require energy labels.

Retailers can sell such products 'unlabelled'. If uncertain, always check the date the product was supplied to you



QR codes in the guides are for illustration purposes only



Direct heat output into the room

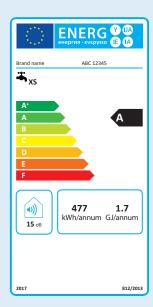


Local space heater with heat transfer to a fluid (e.g. a hot water cylinder or radiator). Indirect heat output in kWh.

#### **Electric Showers**



These products are generally affixed to a backing panel. Provided the energy label is clearly visible, it can be attached to this panel but must relate to the specific product.





The indoor sound power level in dB.

477 1.7 kWh/annum GJ/annum

The annual electricity consumption in kWh in terms of final energy and/ or the annual fuel consumption in GJ.



The water heating function, including the declared load profile (from 3XS up to XXL).

#### Understanding the labelling on

## **Lighting products**



The new lighting regulations classify lighting products in one of two ways:

- 1. a light source
- 2. a containing product

#### **Energy labelling for light sources**

A light source is a product whereby the light-emitting part cannot be éasily removed – for example a light bulb, or a desk lamp with non-removable or 'built-in' LEDs. It is the manufacturer's responsibility to ensure that a light source has the appropriate energy label printed on the product packaging.







**Light source** 

#### **Energy labelling for containing products**

A containing product is a product that is designed to accommodate an easily removable light source – for example a desk lamp where the bulb can be removed. The packaging for containing products does not display an energy label, however, if the containing product is placed on the market with an included light source, a reference to the energy label class of the included light source must be referenced in the technical documentation accompanying the product.



**Containing product** 

## **Lighting products**



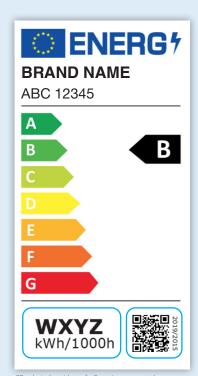
#### **Energy labelling for light sources**

Be Label Aware

The packaging of a light source must display the energy label in one of the following ways.

1. The energy label on the customer facing part of the packaging

2. Where the full energy label is not on the customer facing part of the packaging, an arrow indicating the energy efficiency class of the light source must be shown on the customer facing part of the packaging, using one of the arrows displayed below



QR codes in the guides are for illustration purposes only

Energy consumption, expressed in kWh of electricity consumption per 1000 hours, of the light source in on-mode











#### Understanding the labelling on

## **Lighting products**

As well as being required to provide the label on the product packaging, suppliers (manufacturers) of light sources must also make available an electronic copy of the label to retailers. Upon request from a retailer, and for rescaled products, suppliers must provide retailers with the rescaled printed labels as a sticker to cover the old blue border label.

For products already in stock and on shelves, retailers have until the 1st April 2023 to replace the old blue border labels with the new 'rescaled' energy labels (which came into effect from 1st September 2021). The new rescaled labels can be recognised by the presence of a QR code at the bottom of the label. Retailers must ensure that the old label is fully covered when the rescaled label is



## How to

## display the label

This section of the Guide outlines how energy labels should be displayed on all product categories to conform with the relevant legislation and what we look for when undertaking compliance inspections at retail outlets.

Be Label Aware

The most common cause of non-compliance by retailers is not displaying the energy labels provided by the manufacturers. (If the manufacturer has not provided a label, ask for it immediately – they must do so within 5 working days of your request).

Whether through training, developing specific procedures or simply "getting into a habit", you can generally attain high levels of compliance by ensuring that the energy label is visible on all products.

Once a product is placed on the shop floor, whether boxed or unboxed, and can be seen and purchased by a consumer, it is considered "on display" and should be labelled.

## **Incorrect display**


## of the label



Missing energy label



**Obscured energy label** 



Incorrect format of energy label



Torn or damaged energy label

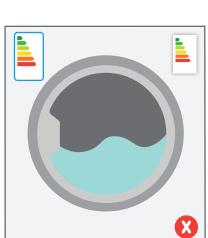
## **Exceptions**

## to the norm

Handwritten energy label

29


Be Label Aware



Multiple energy labels (e.g. rescaled label and previous label both displayed)



**Incorrect location of energy label** (i.e. rear of product)



Non-EU energy labels (such as the UK energy label)

## **Integrated** products

Refrigerators, dishwashers or washing machines can be marketed and displayed as "integrated units" e.g. within a fitted-kitchen display. In these situations, if the energy label is displayed on the inside of these products and is clearly visible to the consumer when opening the integrated unit, this satisfies SEAI requirements.

### **Demonstration** products

Demonstration products, for example ovens used for cookery demonstrations, do not require an energy label, provided that they are not being offered for sale. But if they are subsequently offered for sale, they must display an energy label.

### **Boxed products**

Retailers often display boxed products such as TVs during certain sales events e.g., Black Friday. In order to ensure customers see the label applicable to boxed TVs or monitors, manufacturers must now provide the energy label on the box for TVs and monitors. Where a boxed TV or monitor is offered for sale on a shop floor without any unit displayed 'out of the box', the label printed or affixed to the box shall be made visible by the retailer.

**PRODUCTS** 

## What to do if a

## label is not supplied

It is the manufacturer's obligation to provide retailers with an appropriate printed energy label within 5 working days of a request. In instances whereby a manufacturer continually fails to meet this obligation, you can contact SEAI to report this.





#### **Sustainable Energy Authority of Ireland**

Three Park Place, Hatch St. Upper, Dublin 2 Ireland

- w www.seai.ie
- e info@seai.ie
- t +353 1 808 2100







